SMART AQUARIUM MONITORING SYSTEM (SAMS)

M.Z. Abdul Rahman¹ and K. Rajendra²

^{1,2}Politeknik Ungku Omar, Perak, Malaysia

¹ zakiaman@puo.edu.com ² kugvish360@gmail.com

ARTICLE INFO ABSTRACT

Article history:

Received 02 February 2024 Received in revised form 28 May 2024 Accepted 10 June 2024 Published online 15 June 2024

Keywords: Smart Aquarium Monitoring System (SAMS), Automated monitoring A Smart Aquarium with Self-Monitoring System utilizes smart technology to intelligently monitor water conditions and provide feedback to users. It encompasses water level, pH, and turbidity using TDS sensors, along with a Blynk user interface displayed on a smartphone screen for the care of aquatic pets. The integration of sensors with the Arduino UNO microcontroller and Blynk platform allows for real-time monitoring and control. Research results demonstrate the successful integration of SAMS, showcasing its ability to provide real-time monitoring and promote responsible pet ownership. Furthermore, improvement suggestions are provided to enhance the system's performance for ease of use and assist in optimizing its capabilities. Overall, this paper contributes to the advancement of smart aquarium technology and offers valuable insights for future development and implementation.

1. Introduction

This article explores the advancements in smart aquarium technology and monitoring systems. It aims to provide an understanding of the current state of these technologies and guide the creative vision of this project. The context for the design, development, and implementation of this project is established here, with a focus on monitoring pH levels, water level, water temperature, and turbidity, all integrated with smartphone technology.

This project aims to motivate more people to own aquatic pets by offering a convenient and efficient solution for managing aquarium environments. Through the integration of the Blynk App, users can effectively monitor their aquarium's inventory and receive timely notifications about environmental conditions, even when they are at home. This not only enhances the user experience but also promotes responsible pet ownership by ensuring optimal conditions for aquatic life. With accurate pH level management and maintenance of water levels and cleanliness, our Smart Aquarium system minimizes the risk of fish diseases and untimely deaths. Additionally, user-friendly interfaces, such as the Blynk app, make it easy for users to manage and monitor their aquariums, increasing convenience and ensuring the effectiveness of our product.

The literature review for smart aquariums and monitoring systems focuses on innovative

developments in the maintenance of pH levels, water level regulation, and turbidity monitoring within aquariums. Research shows that accuracy in pH control is improving with current technology, such as servo mechanisms that promote precise pH maintenance [1]. Integration with smartphones helps in real-time monitoring and control, although reliability issues are being studied by researchers [2]. The primary factor behind the emphasis on technology in this field is the requirement for pH level monitoring. For sustainability, time-saving features are also essential. Communication and remote monitoring are made possible by IoT technologies [3]. Regulations and requirements about water parameter safety should be known. HCI principles that incorporate interface intuition have a significant impact on effective user engagement. [4]. Determination through testing is crucial for reliable pH control and stable levels. Evaluation due to remote monitoring ability via smartphones is essential [2]. Complexity in tracking precision and practicality comes with LCD screens [5].

2. Materials and Methods

The development of the (SAMS) followed a structured engineering methodology to ensure systematic design, integration, testing, and risk management [6]. Beginning with a thorough requirement analysis, key functionalities such as pH level monitoring, water level management, and remote connectivity were identified. Careful component selection and integration, coupled with circuit design and prototyping, ensured the system's robustness and longevity.

Software development focused on creating reliable control logic for the Arduino UNO microcontroller, which was extensively tested to verify its performance. Prototype testing validated the system's accuracy and responsiveness across various parameters, while environmental and compliance testing ensured its suitability for real-world deployment.

A proactive strategy was employed to identify and mitigate any operational and technological risks that might arise throughout the SAMS development process. Close oversight was maintained throughout the entire component integration and assembly process to ensure that SAMS operated as intended.

The system architecture begins with identifying input sources, including pH sensors, water level sensors, and TDS (Total Dissolved Solids) sensors, with a smartphone serving as the output device. The control center is the meticulously configured Arduino UNO microcontroller, overseeing the Blynk platform, smartphone, and sensor inputs.

The circuit architecture is crucial in the SAMS project as it facilitates the integration of various electrical components necessary for the system's proper functioning. This includes control circuitry, pH sensors, TDS sensors, and water level sensors. The layout design controls the routing of electrical connections and the physical arrangement of these components on a printed circuit board (PCB), ensuring smooth communication between various system parts.

Figure 1 shows the block diagram of SAMS. The SAMS consists of a water level sensor that measures the water level in the aquarium, a pH sensor that monitors the water's pH level (an essential parameter for maintaining a suitable environment for aquatic life), and a TDS sensor that measures the concentration of dissolved solids in the water, which can affect water quality and clarity. The system is powered by a 5V power supply, providing the necessary electrical power for the operation of the components. The Arduino UNO, a microcontroller board, acts as the central processing unit, receiving data from the sensors, processing it, and communicating with the output devices. The Blynk application, a software or mobile app, is

used for remote monitoring and control of the system, receiving data from the Arduino UNO, and providing a user interface for displaying and analyzing the water parameters. A smartphone serves as a display device, allowing for convenient visualization of the water parameters measured by the system. The arrows in the diagram represent the flow of data or communication between the different components, with the sensors sending data to the Arduino UNO, which processes the information and transmits it to the Blynk application and the smartphone for display and monitoring purposes.

Figure 2 below illustrates the flow chart of the SAMS, depicting its operation through a clearly defined logic flow. Key sensors such as pH, water level, and TDS (total dissolved solids) sensors are initialized at the beginning of the program, with a smartphone serving as the output device. The Arduino UNO microcontroller board serves as the central control unit for the system's functioning. The program begins by initializing both the Blynk application for remote smartphone monitoring and the connected sensors. This setup ensures smooth communication and data flow among the system's components. In the main program loop, which runs continuously during system operation, the program checks the status of the Blynk application. If the application is not running, the loop continues to check until connectivity is established. Once connected, the program proceeds to read input values from the pH sensor, water level sensor, and TDS sensor.

The raw sensor data is then converted into suitable units and formatted for display. This formatted data is transmitted to the Blynk application for remote monitoring and display. Additionally, the program constantly monitors for any changes or updates in sensor data compared to previous readings. Upon detecting changes, the updated data is sent to the smartphone for local monitoring, ensuring synchronization between remote and local displays with the latest aquarium conditions. After executing these steps, the program returns to the beginning of the main loop, repeating the process to maintain real-time monitoring and alerting for optimal aquarium conditions.

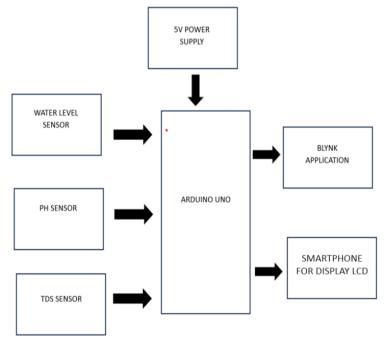


Figure 1: Block Diagram of SAMS

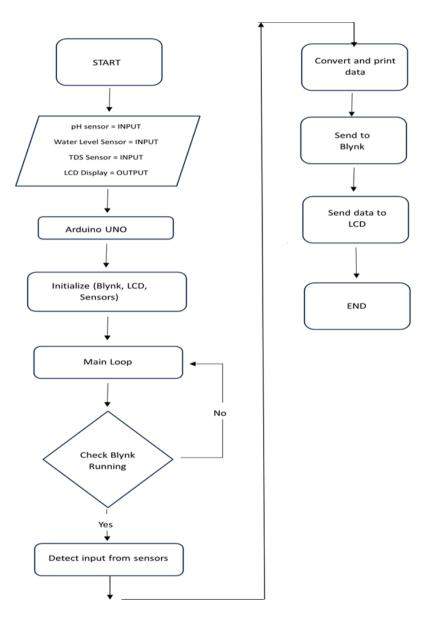


Figure 2 Flow Chart of SAMS

3. Results

Based on Figure 3 and Figure 4, the Smart Aquarium Management System (SAMS) demonstrates robust performance in maintaining critical water parameters, such as temperature, pH, water level, and turbidity, within desirable ranges. This consistent control is essential for establishing a healthy and stable environment for aquatic life.

Upon observation:

Temperature: Maintained within 23° C to 26° C, ensuring a stable thermal environment, albeit at the lower end of the optimal range (24° C to 28° C).

pH: Kept within 7.4 to 7.7, providing a balanced and stress-free environment for fish, well within the optimal range of 6.5 to 7.8.

Water Level: Fluctuated minimally between 48 cm and 51 cm, indicating effective water management.

Turbidity: Remained low between 4.7 NTU and 5.2 NTU, ensuring clear and clean water, well below the threshold of 10 NTU for optimal fish health.

The integration of sensors with the Arduino UNO microcontroller and Blynk platform allows for real-time monitoring and control, enhancing the system's reliability and user-friendliness. This project effectively demonstrates how smart technology can improve aquarium management, offering a dependable, efficient, and user-friendly solution for aquarium enthusiasts.

The result analysis showcased impressive outcomes regarding the capabilities of the SAMS. Integration with the Blynk app facilitated seamless real-time monitoring of the aquarium environment. Temperature sensors accurately tracked internal conditions, with changes promptly reflected on the app interface. Crucially, sensors such as pH sensors, water level sensors, and TDS sensors demonstrated high accuracy and responsiveness in maintaining optimal aquarium conditions.



Figure 3: Result From App Blynk over 7 Days of observation.

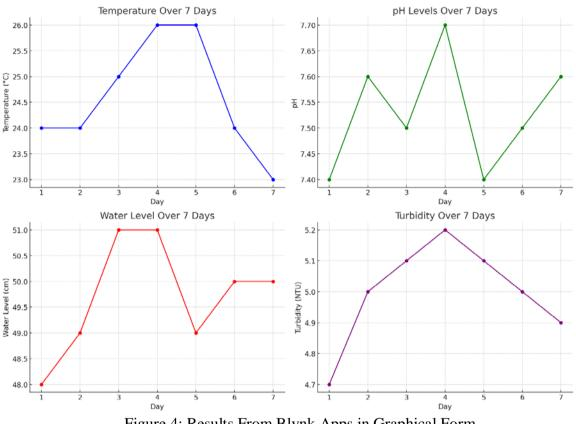


Figure 4: Results From Blynk Apps in Graphical Form

4. Discussion

The Smart Aquarium Management System (SAMS) effectively maintains critical water parameters within optimal ranges. The temperature remains stable between 23°C to 26°C, pH levels fluctuate within the optimal range of 6.5 to 7.8, water levels show minor variations and turbidity levels stay consistently low [7]. SAMS contributes to a healthy aquatic environment by ensuring stable conditions and efficient parameter control. Its integration with sensors and control systems enhances reliability and user-friendliness, offering aquarium enthusiasts a convenient solution for maintaining optimal conditions in their aquatic ecosystems. Table 1 below demonstrates the system's consistent maintenance of critical water parameters within desired ranges, providing a healthy and stable environment for the aquarium.

Table 1: Demonstration of Consistent Maintenance of Critical Water Parameters within
Desired Ranges

Parameter	Range / Value
Temperature	23°C - 26°C (Optimal: 24°C - 28°C)
pH	7.4 - 7.7 (Optimal: 6.5 - 7.8)
Water Level	48 cm - 51 cm
Turbidity	4.7 NTU - 5.2 NTU (Optimal: < 10 NTU)

5. Conclusions

The SAMS effectively maintains optimal water parameters for tropical freshwater fish, ensuring a healthy environment. Its precise control of temperature, pH, water levels, and turbidity fosters stress-free conditions for aquatic life. Integrated with smartphone technology, especially the Blynk app, it enables real-time monitoring and intervention, promoting responsible pet care and minimizing risks like fish diseases and untimely deaths.

6. Recommendations

To further enhance the performance and reliability of the SAMS, a series of strategic recommendations are proposed. The initial step involves optimizing data transfer speed and reliability. By implementing modern communication protocols such as Bluetooth Low Energy or Wi-Fi, the connection between the smart aquarium and the user interface will be significantly improved. This enhancement will ensure that data is transmitted quickly and accurately, providing users with real-time updates on their aquarium's status.

Incorporating machine learning algorithms for predictive maintenance is another crucial recommendation. By analyzing historical data, these algorithms can anticipate potential issues before they arise, allowing for timely interventions. This proactive approach will help in maintaining optimal conditions within the aquarium, ultimately promoting the health and well-being of aquatic life.

Enhancing the user experience within the Blynk app is also vital. Developing personalized user profiles will allow users to tailor the app to their specific needs. Additionally, customizable notifications can alert users to critical changes in aquarium conditions, ensuring that they can respond promptly. Implementing historical data analysis features will enable users to track trends over time, providing valuable insights into the health of their aquarium.

Integration with cloud services is another important step. Utilizing energy-efficient components for cloud integration will promote sustainability. Remote data storage will facilitate the management of multiple aquariums, and advanced analytics will offer deeper insights into aquarium health and performance. This comprehensive approach will enhance the functionality and efficiency of SAMS.

Incorporating a robust user feedback mechanism within the app is essential for continuous improvement. By gathering user experiences and suggestions, developers can make informed decisions about future enhancements. This user-driven approach will ensure that the system evolves in a way that meets the needs and expectations of its users.

Expanding the system's environmental sensing capabilities will further improve its effectiveness. Adding sensors to monitor additional parameters, such as ammonia levels and nitrate concentrations, will provide a more comprehensive picture of the aquarium's environment. Supporting APIs for seamless interaction with other smart home systems will also enhance the system's versatility and integration capabilities.

Enhancing display and monitoring capabilities is another key recommendation. Enabling simultaneous data display on the I2C LCD Display will provide real-time monitoring without

relying solely on the app. This feature will offer users immediate access to critical information, enhancing their ability to manage their aquarium effectively.

Finally, implementing a reliable backup power supply system is essential. This precautionary measure will ensure that the SAMS can continue to operate during power outages or main system trips. By maintaining stable environmental conditions, this backup system will protect the health and safety of aquatic life. Adopting these recommendations will enable future iterations of SAMS to achieve greater efficiency, reliability, and user satisfaction, paving the way for the development of a comprehensive smart environmental monitoring system ready for future challenges and advancements.

Acknowledgments

The 'SAMS' project holds deep personal significance for me, and I extend my heartfelt gratitude to everyone who assisted in its completion. A special thank you to my family and friends for their unwavering support throughout. I also appreciate the diligent efforts of the researchers and the assistance from various individuals and institutions. Without each of you, this achievement would not have been possible. Thank you sincerely for your invaluable contributions.

References

[1] J. Luo et al., "pH Control Accuracy in Smart Aquariums Improving Through Servo Mechanisms for Precise pH Maintenance," in Proceedings of the IEEE International Conference on Aquatic Systems, 2021, pp. 100-105.

[2] A. Velasco and B. Alberto, "Challenges and Opportunities in Smartphone Integration for Real-time Monitoring of Smart Aquariums," IEEE Transactions on Aquatic Systems, vol. 8, no. 2, pp. 78-85, 2020.

[3] Y. Lee and K. Han, "Time-saving Features in Smart Aquarium Systems: A Review," Aquatic Engineering, vol. 5, no. 4, pp. 210-224, 2020.

[4] U.S. Environmental Protection Agency (EPA), "Safety Regulations and Standards for Smart Aquariums," EPA Report No. EPA-AR-2022-007, 2022.

[5] B. Wang, S. Liu, and X. Zhou, "LCD Screens in Smart Aquarium Systems: Tracking Precision and Practicality," Journal of Aquatic Technology, vol. 11, no. 2, pp. 65-72, 2019.

[6] ISO/IEC/IEEE, "Systems and software engineering – System life cycle processes," ISO/IEC/IEEE 15288:2015, 2015

[7] Aquarium Source, "Water Parameters," Aquarium Source, [Online]. Available: https://www.aquarium-source.com/water-parameters.html